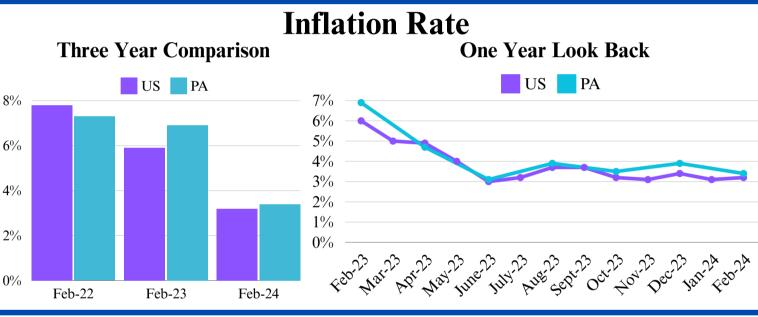


January/February 2024 Economic Brief

Message from Chairman Grove



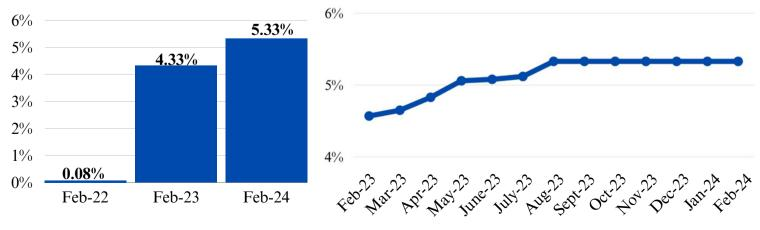
January economic data was delayed by the US Bureau of Labor Statistics until March, thus, this Economic Brief includes data for both January and February. Pennsylvania's unemployment rate has held steady at 3.4% for the sixth straight month, despite the US unemployment rate reaching 3.9% in February. Nationally, inflation saw a slight increase of 0.1%; conversely, the bimonthly Pennsylvania inflation report showed a drop of 0.5% to 3.4%. After a January drop in gas prices, February showed a slight increase. Electricity prices were also slightly up and remained above the national average.



Federal Funds Rate

Three Year Comparison

One Year Look Back



CPI data from the US Bureau of Labor Statistics - Philadelphia Area, Interest Rates from St. Louis Federal Reserve

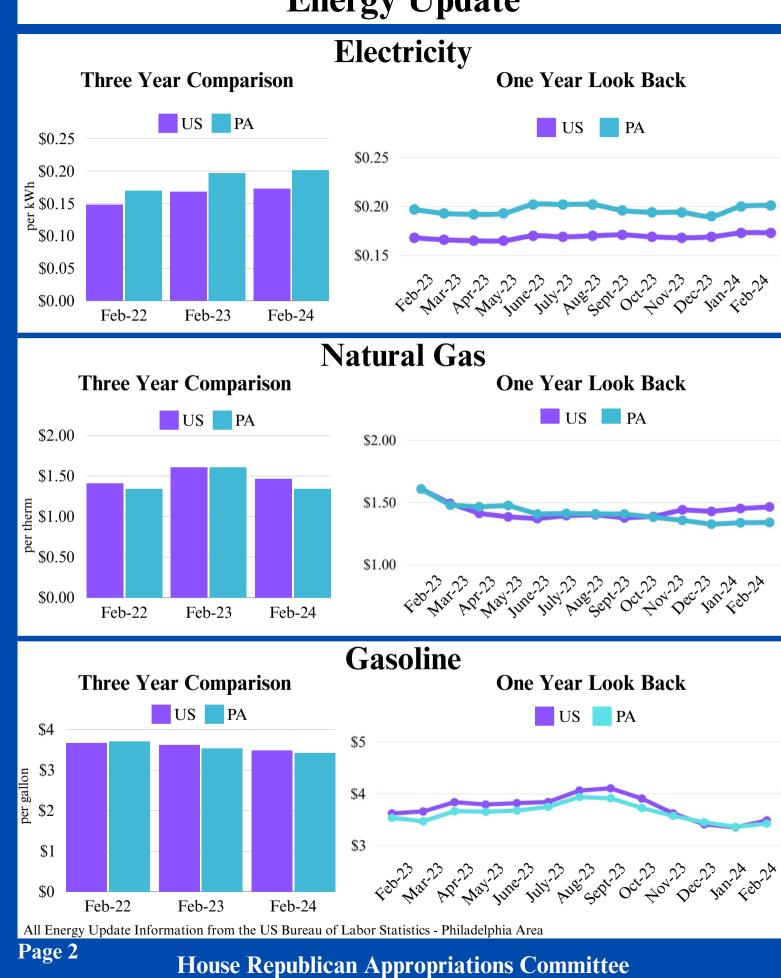
Page 1

(717) 787-1711

House Republican Appropriations Committee www.PABudget.com

245 Main Capitol

Energy Update



(717) 787-1711

www.PABudget.com

245 Main Capitol

Employment Data

PA Employment Statistics			Unemployment Rate by County	
	February 2024	Monthly Change	(Oct. 2023)	
Labor Force	6.56 (mil)	+ 14k	4.1 Understand A.1 A.8 A.2	
Unemployment Rate	3.4%	Even	A.2 A.6 A.5 A.6 A.7 Sant Marys A.8 A.0 Crant on M M 4.8 4.6 4.5 4.4 4.4 4.7 5.1 M	
Total Nonfarm Jobs	6.13 (mil)	+ 6k 🕇		
Labor Force Participation Rate	62.5%	+0.1 🕇	4.0 Morgantown Cumberland Magerstown	
12 Month Change			Surrounding States Unemployment February 2024:	
Total Nonfarm Jobs	+ 71,000		DE: 4.0% MD: 2.4% NJ: 4.8% NY: 4.4% OH: 3.7% WV: 4.3%	
Unemployment Rate	- 0.9%			
Unemployment Rate One Year Look Back				
US PA				
5%				
3%				
2%				
1%				
Esprin Warry Warry Marry Marry Marry Marry Color Adring Decry Rarry Espring				
Information from the US Bureau of Labor Statistics - Philadelphia Area & Department of Labor and Industry Page 3				
House Republican Appropriations Committee				

(717) 787-1711

www.PABudget.com

245 Main Capitol