

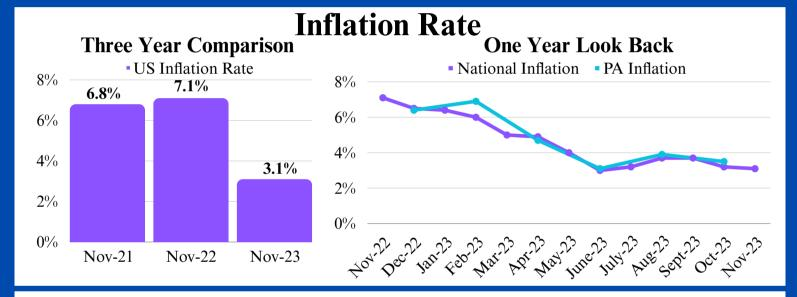
November 2023

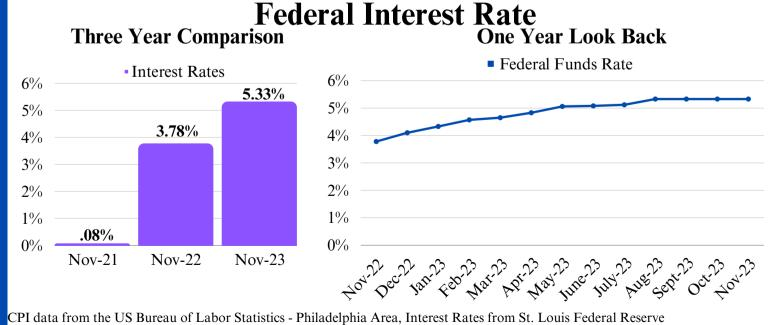
Economic Brief

Message from Chairman Grove



The November 2023 Economic Data for Pennsylvania shows a third straight month with our unemployment rate of 3.4%, which is also a third straight month in which Pennsylvania remains below the national unemployment rate, which fell to 3.7%. Inflation remained relatively stable at 3.1%. Gasoline prices remain slightly below the national average of \$3.623 per gallon (\$3.575 per gallon). Electricity prices remained stable but were higher than last year at this time, while natural gas prices slipped below the national average.



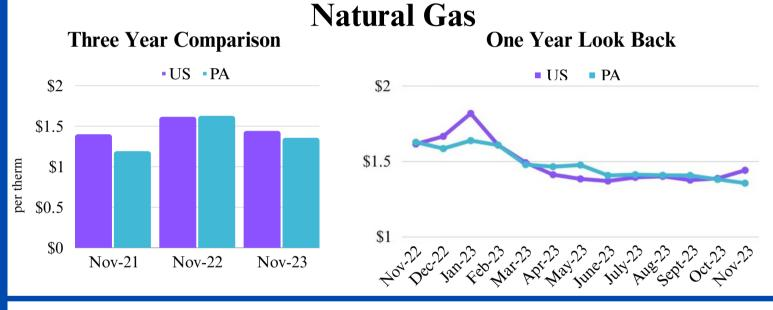


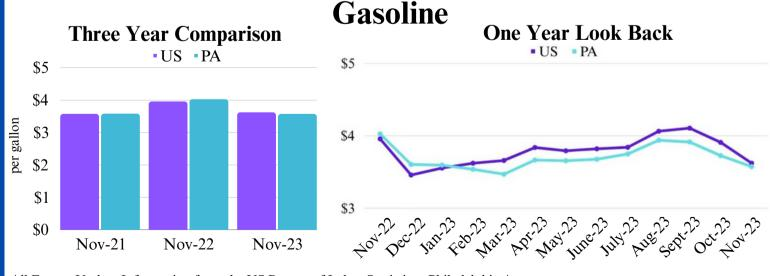
Page 1

House Republican Appropriations Committee

Energy Update







All Energy Update Information from the US Bureau of Labor Statistics - Philadelphia Area Page 2

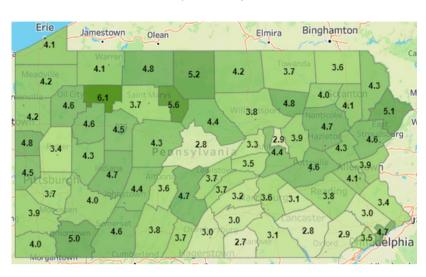
Employment Data

PA Employment Statistics

	November 2023	Monthly Change
Labor Force	6.52 (mil)	+ 17k
Unemployment Rate	3.4%	Even
Total Nonfarm Jobs	6.18 (mil)	+ 11k
Labor Force Participation Rate	62%	+0.1
12 Month Change		
Total Nonfarm Jobs	+ 139,000	1
Unemployment Rate	- 1%	•

Unemployment Rate by County

(Oct. 2023)



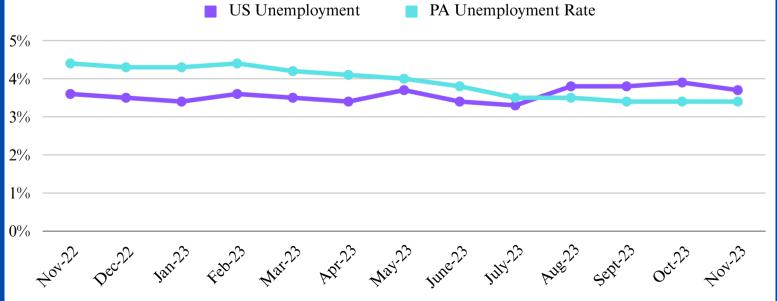
Surrounding States

Unemployment November 2023:

DE: 4.2% MD: 1.8% NJ: 4.7%

NY: 4.3% OH: 3.6% WV: 4.2%

Unemployment Rate One Year Look Back



Information from the US Bureau of Labor Statistics - Philadelphia Area & Department of Labor and Industry

Page 3

House Republican Appropriations Committee